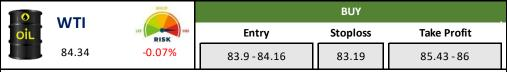
PMEX UPDATE





The scrip is trading above its 200DMA. The RSI resides at 70.

RRF BRF	NIT		BUY				
OiL	RISK	Entry	Stoploss	Take Profit			
87.4	7 -0.09%	87.17 - 87.29	86.46	88.3 - 88.86			

The scrip is trading above its 200DMA. The RSI resides at 68

Botto G	GOLD	SEE SEE		SELL	
1Ds 859.9	GOLD	RISK	Entry	Stoploss	Take Profit
	1,949.55	-0.05%	1952.12 - 1950.21	1,960.3	1942 - 1940

The scrip is trading below its 50DMA. The RSI resides at 47.

4	GAS	WI THE W		BUY	
	GAS	RISK	Entry	Stoploss	Take Profit
()	2.96	-0.27%	2.95 - 2.96	2.91	3 - 3.048

If the price broke above 3.028 level, then it is anticipated to further rally and if it breaks below 2.915, then it is anticipated to drop upto 2.802

DREDIT	PLATIN			SELL	
PLATINUM	PLATIN	RISK	Entry	Stoploss	Take Profit
000.00 697243	895.8	0.39%	901.68 - 899.4	908.29	890.86 - 888.67

The scrip is trading below its 50DMA. The RSI resides at 32.

	SILVER	W. B. F. W.		SELL	
LARSFINE	SILVER	RISK	Entry	Stoploss	Take Profit
1 OUNCE	22.72	-0.04%	22.9 - 22.8	23.11	22.633 - 22.46

The scrip's 200DMA resistance resides at 23.332. while RSI stands at 35.

COPPER	9131(0	BUY				
COPPER	RISK	Entry	Stoploss	Take Profit		
3.78	-0.13%	3.78 - 3.785	3.75	3.81 - 3.83		

Copper Futures crossed its 200DMA. The RSI stands at 44.

\sim	COTTON	953178		BUY	
(4)	COTTON	RISK	Entry	Stoploss	Take Profit
4	85.14	-0.26%	85.1 - 85.15	84.74	85.8 - 86

The scrip has 50DMA support at 83. The RSI stands at 54.

DOW	MISTON		BUY	
DOW	RISK	Entry	Stoploss	Take Profit
35,334	0.37%	35250 - 35300	35,105	35450 - 35500

The scrip has 50DMA support at 34683. RSI stands at 55.

S&P	F00	BUY				
SQP	RISK	Entry	Stoploss	Take Profit		
4,502	0.36%	4480 - 4485	4,458	4530 - 4540		
	-	•		•		

The index has 50 DMA support at 4471. RSI stands near 47.

^{*} The risk meter is the graphical representation of the probability of the success of the trading signal.

PMEX UPDATE





Price has recently broke below its 50DMA and due to that price is expected to drop. If price breaks above 50DMA then it would no longer be a sell signal



The scrip has 50DMA support at 1.0955. RSI stands at 48.

	USD-JPY	HEELEN .		BUY	
	ו אנ-ענט	RISK	Entry	Stoploss	Take Profit
	144.03	0.22%	143.49 - 143.72	143.01	144.27 - 144.73

The pair is trading at a daily supply zone, which could trigger a sell-off, but there is still some room for potential buying, so this trade would be considered risky.

GBP-USD	RELIEB		SELL	
GBP-03D	RISK	Entry	Stoploss	Take Profit
1.2713	-0.04%	1.2765 - 1.2753	1.2803	1.2688 - 1.2678

The scrip has 50DMA resistance at 1.2758. RSI stands at 43.93.

Major Headlines

Oil prices edge lower from 2023 highs, U.S. inflation awaited

Oil prices fell slightly on Thursday, retreating from multi- Stock futures rose in overnight trading on Wednesday, month highs as traders turned cautious ahead of key U.S. inflation data due later in the day, while concerns over sluggish Chinese demand also remained in play Strength in the dollar, ahead of Thursday's consumer price index reading, was the biggest hurdle to the oil price rally, as markets bet on a slight uptick in U.S. inflation., see more...

Gold at 1-mth low, copper steadies ahead of U.S. CPI

Gold prices hovered at one-month lows on Thursday, while copper prices steadied after steep losses as markets hunkered down ahead of key U.S. inflation data due later in the day. The yellow metal was trading down substantially over the past week, having come under pressure from a stronger see more...

Dow futures move higher, Disney lifts 2.5% after earnings

following modest gains among major benchmark indices, with investors monitoring incoming earnings results ahead of a key consumer price index reading that could affect the trajectory of interest rates in the future. By 19:15 ET (23:15 GMT), Dow Jones futures, S&P 500 futures, and Nasdag 100 futures were each up by 0.2%.see more...

USD/JPY traces yields to refresh monthly high below 144.00 amid GBP/USD portrays anxiety ahead of US inflation below 1.2760 softer Japan inflation clues ahead of US CPI

firmer US Treasury bond yields, as well see more...

EUR/USD holds above the 1.0980 mark, investors await US CPI

The EUR/USD pair gains momentum and holds above 1.0980 heading into the early European session on Thursday. The major pair trades in positive territory for two consecutive days. EUR/USD currently trades around 1.0986, up 0.12% for the day. In the Eurozone, Italy's surprise tax on the windfall profits of banks and the possible recession in Germany exert pressure on the Euro against its rivals. see more...

hurdle, UK sanctions on China loom

USD/JPY picks up bids to refresh the monthly high near 143.90 GBP/USD stays defensive around 1.2715-20 heading into as it ignores the US Dollar inaction ahead of the key data during Thursday's London open as market players remain cautious early Thursday. In doing so, the Yen pair justifies the recently ahead of the US inflation data for July. Also acting as a barrier for the Pound Sterling traders is the see more...

^{*} The risk meter is the graphical representation of the probability of the success of the trading signal.

ECONOMIC CALENDAR

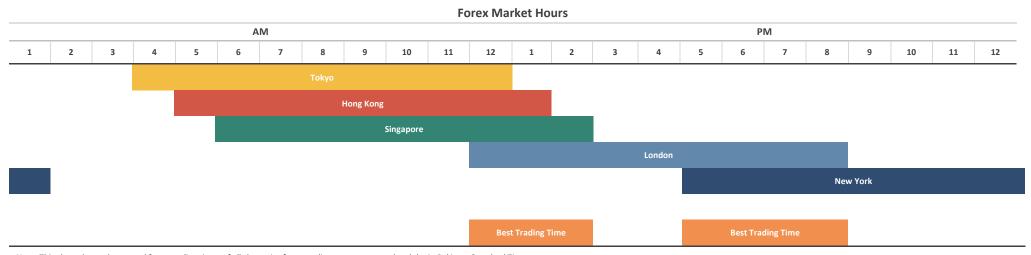


Event	Dates	Time	Currency	Importance	Actual	Forecast	Previous
EIA Short-Term Energy Outlook	08-Aug-23	9:00 PM	USD	High Volatility			_
Crude Oil Inventories	09-Aug-23	7:30 PM	USD	High Volatility		0.567M	-17.049M
Core CPI (MoM) (Jul)	10-Aug-23	5:30 PM	USD	High Volatility		0.20%	0.20%
CPI (MoM) (Jul)	10-Aug-23	5:30 PM	USD	High Volatility		0.20%	0.20%
CPI (YoY) (Jul)	10-Aug-23	5:30 PM	USD	High Volatility		3.30%	3.00%
Initial Jobless Claims	10-Aug-23	5:30 PM	USD	High Volatility		230K	227K
GDP (MoM) (Jun)	11-Aug-23	11:00 AM	GBP	High Volatility		0.20%	-0.10%
GDP (QoQ) (Q2)	11-Aug-23	11:00 AM	GBP	High Volatility		0.00%	0.10%
GDP (YoY) (Q2)	11-Aug-23	11:00 AM	GBP	High Volatility		0.20%	0.20%
PPI (MoM) (Jul)	11-Aug-23	5:30 PM	USD	High Volatility		0.20%	0.10%

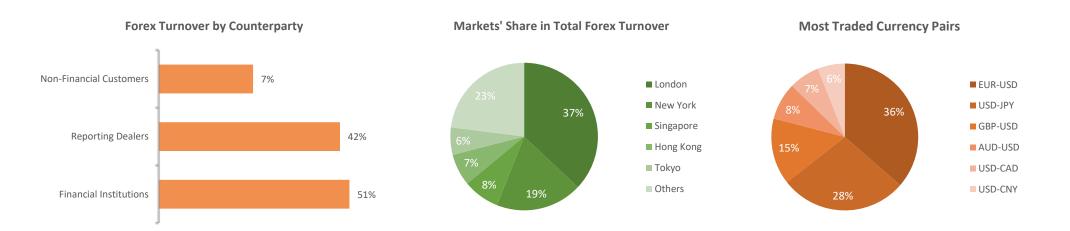
Source: Investing.com

FOREX MARKETS' STATISTICS





Note: This chart shows the normal forex trading times of all the major forex trading centers across the globe in Pakistan Standard Time.



Sources: ACPL Research, Forexmarkethours, Dailyfx, Ig

DISCLAIMER

This report has been prepared by Abbasi and Company (Private) Limited and is provided for information purposes only. Abbasi and Company (Private) Limited (ACPL) is engaged in brokerage business of commodities futures in Pakistan and to provide the trading/ execution facility on Pakistan Mercantile Exchange (PMEX). There is risk of loss in trading in derivatives (futures). The author, directors and other employees of Abbasi and Company (Private) Limited and its affiliates cannot be held responsible for any loss in trading. Futures; futures on margin carries a high level of risk and may not be suitable for all investors. The high degree of leverage can work against the investor/ traders. Before deciding to invest in Commodity derivatives, you should carefully consider your investment objectives, level of experience, and risk appetite. The possibility exists that you could sustain a loss of some or all of your initial investment and therefore you should not invest money that you cannot afford to lose. You should be aware of all the risks associated with futures trading in commodities and other financial products. We take no responsibility for any loss made in investment on any instruments through us. In any event Abbasi and Company (Private) Limited, its affiliates, agents will not be liable to anyone for any loss made or action taken for investment/ trading. Abbasi and Company (Private) Limited, its affiliates, directors and employees cannot be held responsible for any loss in trading due to any problem in connectivity; failure of system; technical problem in the software or any other reason whatever.

All the reports/ recommendations/ trading calls/ opinions are advisory in nature and contains the opinions of the author, which are not to be construed as investment advices. The author, directors and other employees of Abbasi and Company (Private) Limited and its affiliates cannot be held responsible for the accuracy of the information presented herein or for the results of the positions taken based on the opinion

Derivatives trading involve substantial risk. The valuation of the underlying may fluctuate, and as a result, clients may lose their entire original investment. In no event should the content of this research report be construed as an express or an implied promise, guarantee or implication by, or from, Abbasi and Company (Private) Limited that you will profit or that losses can, or will be, limited in any manner whatsoever. Past results are no indication of future performance. The information provided in this report is intended solely for informative purposes and is obtained from sources believed to be reliable. Information is in no way guaranteed. No guarantee of any kind is implied or possible where projections of future conditions are attempted. Investments in securities market are subject to market risks, read all the related documents carefully before investing.

All rights reserved by Abbasi and Company (Private) Limited. This report or any portion hereof may not be reproduced, distributed, or published by any person for any purpose whatsoever. Nor can it be sent to a third party without prior consent of Abbasi and Company (Private) Limited. Action could be taken for unauthorized reproduction, distribution, or publication.

The research analyst, primarily involved in the preparation of this report, certifies that (1) the views expressed in this report accurately reflect his/her personal views about the subject commodity/index /currency pair and (2) no part of his/her compensation was, is or will be directly or indirectly related to the specific recommendations or views expressed in this report.

DISCLOSURE

Following exchange rates are used to convert investment and profit values:

- USD/PKR: 287.46
- JPY/PKR: 2.01

To arrive at our Target Price, Abbasi & Company (Private) Limited uses following methods:

- Technical Analysis
- Fundamental Analysis

Furthermore, profit and returns are inclusive of all expenses including PMEX Fee, ACPL Fee & Sales Tax

RESEARCH DISSEMINATION POLICY

Abbasi & Company (Private) Limited endeavors to make all reasonable efforts to disseminate research to all eligible clients in a timely manner through either physical or electronic distribution such as email, fax mail etc. Nevertheless, all clients may not receive the material at the same time.

PREPARED BY

Haroon Abdul Razzaq Phone: (+92) 42 38302028 Ext: 116

Email: haroon@abbasiandcompany.com

RESEARCH DEPARTMENT

6 - Shadman, Lahore Phone: (+92) 42 38302028; Ext: 116, 117 Email: research@abbasiandcompany.com web: www.abbasiandcompany.com

HEAD OFFICE

6 - Shadman, Lahore Phone: (+92) 42 38302028 Email: support@abbasiandcompany.com web: www.abbasiandcompany.com